<u>The Last Supper – Teaching Information</u>

About this Resource:

- The text is for the children to read. Give each pair a copy of the text (without questions) to read individually or as a whole class.
- The teacher should use the teacher version. It shows you where to pause after each section and provides questions for you to ask. The colours refer to our levels so that you can direct specific questions at specific students (their version does not have these colours or show them which is emerging, etc.). The questions are also numbered in the order they appear on the comprehension sheet.

Beginner – Year 1 Emerging (Red) Easy – Year 1 Developing (Blue) Tricky – Year 1 Expected (Orange) Expert – Year 1 Greater Depth (Green)

• The children can record their answers to the questions at the end of the shared read/discussion or in a different session by using the comprehension sheet. The questions have been regrouped into abilities so that you can assign sections to specific children.

Section A – Year 1 Emerging Section B – Year 1 Developing Section C – Year 1 Expected Section D – Year 1 Greater Depth

- The codes at the end of each question refer to the interim statements and the reading objectives from the New National Curriculum for England (a guide to the codes can be found at the end of this document).
- You can find further information specific to this whole class guided reading pack on the next page.



© Classroom Secrets Limited 2019

The Last Supper – Year 1 – Teaching Information

<u>The Last Supper – Teaching Information</u>

Level of this Pack:

Age: 5-6 England: Year 1 Scotland: Primary 2 Wales: Year 1 Australia: Kindergarten

Differentiation for Challenge Activity:

Section A Match three images to the captions. Section B Number three pictures to show the correct order of events. Section C Number four statements to show the correct order of events. Section D Identify the statements which are events from the story.

More **Easter** Resources.

Did you like this resource? Don't forget to review it here.



CLASSROOM Secrets © Classroom Secrets Limited 2019

The Last Supper – Year 1 – Teaching Information

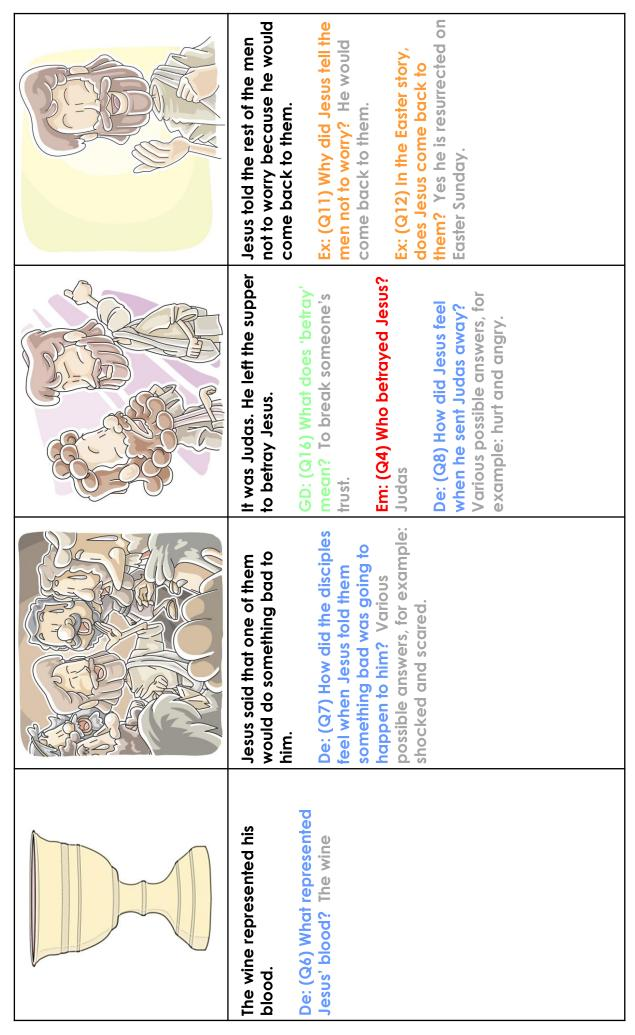
'represent' mean? A sign or He shared bread and wine with The bread represented his GD: (Q15) What does symbol. body. Em: (Q3) What did they drink at Em: (Q2) What did they eat at the Last Supper? Bread the Last Supper? Wine them. Jesus invited his 12 disciples for $| extsf{He}|$ Beeted them and washed mean? A small evening meal. mean? Welcoming someone. GD: (Q14) Why do you think the disciple looks surprised? Ex: (Q10) What does 'greet' Jesus is washing his feet instead of a servant. their feet. Em: (Q1) How many disciples GD: (Q13) What is a disciple? answers, for example: happy Ex: (Q9) What does 'supper' De: (Q5) How did everyone feel at the beginning of the A special follower of Jesus. meal? Various possible did Jesus have? 12 and joyful. supper.

The Last Supper – Teacher Version

CLASSROOM Scoreds © Classroom Secrets Limited 2019

Classroomsecrets.co.uk The Last Supper – Year 1 – Teacher Version

Ξ	
Ч.	
S	
ersi	
Ð	
N	
ž	
лe	
Ч	
υ	
eac	
ž	
.Ψ	
- ,	
er -	
per -	
pper -	
- Joper -	
supper -	
Supper -	
t Su	
t Su	
.ast Supper -	
t Su	



Classroomsecrets.co.uk The Last Supper – Year 1 – Teacher Version

Classroom Secrets Limited 2019

The Last Supper – Year 1 – Text



classroomsecrets.co.uk

He shared bread and wine The bread represented his with them.	It was Judas. He left the Jesus told the rest of the supper to betray Jesus. men not to worry because
He greeted them and He shared with them.	Jesus said that one of It was Jude them would do something supper to t
Jesus invited his 12 disciples for supper.	The wine represented his blood.

The Last Supper

<u>The Last Supper – Comprehension</u>

Section A	Section B
1. How many disciples did Jesus have?	5. How did everyone feel at the beginning of the meal?
 2. What did they eat at the Last Supper? 3. What did they drink at the Last Supper? 4. Who betrayed Jesus? 	 6. What represented Jesus' blood? 7. How did the disciples feel when Jesus told them something bad was going to happen to him? 8. How did Jesus feel when he sent Judas away?
Section C	<u>Section D</u>
9. What does 'supper' mean?	13. What is a disciple?
	13. What is a disciple? 14. Why do you think the disciple
9. What does 'supper' mean?	13. What is a disciple?
9. What does 'supper' mean? 10. What does 'greet' mean?	13. What is a disciple? 14. Why do you think the disciple
 9. What does 'supper' mean? 10. What does 'greet' mean? 11. Why did Jesus tell the men not to 	13. What is a disciple? 14. Why do you think the disciple looks surprised in the 2 nd picture?
 9. What does 'supper' mean? 10. What does 'greet' mean? 11. Why did Jesus tell the men not to worry? 12. In the Easter story, does Jesus 	 13. What is a disciple? 14. Why do you think the disciple looks surprised in the 2nd picture? 15. What does 'represent' mean?
 9. What does 'supper' mean? 10. What does 'greet' mean? 11. Why did Jesus tell the men not to worry? 12. In the Easter story, does Jesus 	 13. What is a disciple? 14. Why do you think the disciple looks surprised in the 2nd picture? 15. What does 'represent' mean?
 9. What does 'supper' mean? 10. What does 'greet' mean? 11. Why did Jesus tell the men not to worry? 12. In the Easter story, does Jesus 	 13. What is a disciple? 14. Why do you think the disciple looks surprised in the 2nd picture? 15. What does 'represent' mean?
 9. What does 'supper' mean? 10. What does 'greet' mean? 11. Why did Jesus tell the men not to worry? 12. In the Easter story, does Jesus 	 13. What is a disciple? 14. Why do you think the disciple looks surprised in the 2nd picture? 15. What does 'represent' mean?

classroomsecrets.co.uk

The Last Supper – Year 1 – Comprehension

<u>The Last Supper – Challenge Activity</u>

Section A

Match the pictures to the captions.






<u>Section B</u>

CLASSROOM Secrets

© Classroom Secrets Limited 2019

Number the pictures 1, 2 or 3 to show the events in the correct order.





The Last Supper – Year 1 – Challenge Activity

classroomsecrets.co.uk

<u>The Last Supper – Challenge Activity</u>

Section C

Number the statements 1, 2, 3 or 4 to show the events in the correct order.

Jesus told them that Judas would betray him.

Jesus invited his 12 disciples to supper.

He told them he would come back.

He washed their feet.

Section D

Tick to show if the events from the Last Supper are true or false.

Statement	True	False
Jesus washed the feet of his disciples.		
Jesus and his disciples ate chips and sweets.		
Jesus invited 10 of his disciples to the Last Supper.		
Judas left the supper to betray Jesus.		
The bread represented Jesus' blood.		
Jesus told the disciples not to worry.		





<u>The Last Supper – Comprehension</u>

Section A

- 1. How many disciples did Jesus have? 12
- 2. What did they eat at the Last Supper? Bread
- 3. What did they drink at the Last Supper? Wine
- 4. Who betrayed Jesus? Judas

Section B

5. How did everyone feel at the beginning of the meal? Various possible answers, for example: happy and joyful.

6. What represented Jesus' blood? The wine

7. How did the disciples feel when Jesus told them something bad was going to happen to him? Various possible answers, for example: shocked and scared.

8. How did Jesus feel when he sent Judas away? Various possible answers, for example: hurt and angry.

Section C

9. What does 'supper' mean? A small evening meal.

10. What does 'greet' mean? Welcoming someone.

11. Why did Jesus tell the men not to worry? He would come back to them.

12. In the Easter story, does Jesus come back to them? Yes, he is resurrected on Easter Sunday.

Section D

13. What is a disciple? A special follower of Jesus.

14. Why do you think the disciple looks surprised? Jesus is washing his feet instead of a servant.

15. What does 'represent' mean? A sign or symbol.

16. What does 'betray' mean? To break someone's trust.



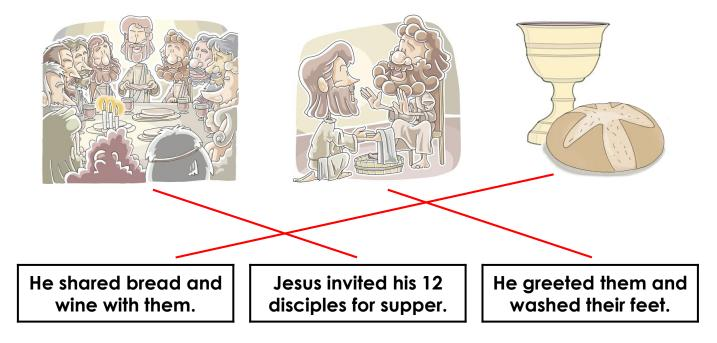
© Classroom Secrets Classroom Secrets Limited 2017

The Last Supper – Year 1 – Comprehension ANSWERS

<u>The Last Supper – Challenge Activity</u>

Section A

Match the pictures to the captions.



<u>Section B</u>

Number the pictures 1, 2 or 3 to show the events in the correct order.





© Classroom Secrets © Classroom Secrets Limited 2019

The Last Supper – Year 1 – Challenge Activity ANSWERS

The Last Supper – Challenge Activity

<u>Section C</u>

Number the statements 1, 2, 3 or 4 to show the events in the correct order.

Jesus told them that Judas would betray him.

Jesus invited his 12 disciples to supper.

He told them he would come back.

He washed their feet.

<u>Section D</u>

Tick to show if the events from the Last Supper are true or false.

Statement		False
Jesus washed the feet of his disciples.	1	
Jesus and his disciples ate chips and sweets.		<
Jesus invited 10 of his disciples to the Last Supper.		✓
Judas left the supper to betray Jesus.	1	
The bread represented Jesus' blood.		✓
Jesus told the disciples not to worry.	~	

classroomsecrets.co.uk

© Classroom Secrets

The Last Supper – Year 1 – Challenge Activity ANSWERS



3